

# Milan Left Corner Bath



### **SPECIFICATIONS**

Code	Size	Capacity	Net Weight	Gross Weight
BTM1500L	1500mm x 750mm x 600mm	265 Litres	48 Kg	54 Kg

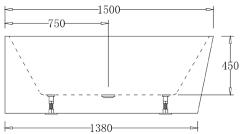


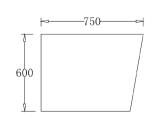
#### **FEATURES**

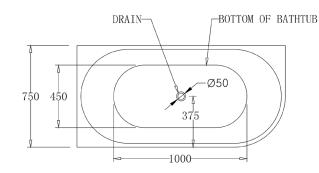
- Modern slim edge design
- Internal steel support frame
- UV Stablised Sanitary grade acrylic
- Adjustable steel legs
- Lumbar support
- Fittings/Pop up is not included
- 10 YR Warranty

## **COLORS**

· Gloss white







# **MAINTENANCE & CARE**

- Clean with mild soapy water using a microfibre cloth after every use.
- Do not use harsh and abrasive detergents, liquids, or pastes.
- Do not use excessive pressure while cleaning.
- Add essential oils only after the water has run in the bath. Spot test using a drop of essential oil on a concealed area of the bathtub to ensure they won't stain the bath.

## **INSTALLATION MANUAL**





#### Additional Information:

- In order to fully benefit from warranty claims, please ensure products are installed by a licensed plumber.
- All measurements are in millimeters.
- -Dimensions are nominal and subject to normal manufacturing variations. Please
- allow +/- 15 mm tolerance.
- For mark-ups & roughing-in, always use actual product measurement.
- Specifications may vary without notice as part of our continuous improvement practices.